GALLAGHER **72" CAST IRON DOUBLE ROLL** TOP TUB

Cat. No. CTDRN72





Water depth: 20" to top of tub Water depth: 15-3/4" to overflow

The following is recommended for CTDRN tubs without faucet holes: •Faucets: part **#4602, 4604 or 7082** •Rigid, freestanding supplies: part #4502 •Leg tub drain: part #5599E

Gallon Capacity: Shipping Weight: Empty Weight: Filled Weight:

50 500 lbs. 300 lbs. 718 lbs.

Features:

- Interior finish is white enamel
- ► Tub exterior is white (expoxy)
- No faucet holes
- ► Pre-drilled overflow hole
- Imperial feet available in 7 finishes
- Tub is thoroughly inspected before shipment
- Includes Built-in adjusters

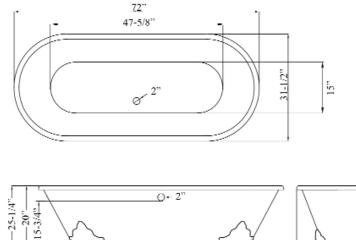
Foot Finishes:

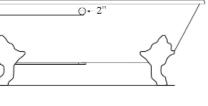
PB Polished Brass **CP** Polished Chrome **BN** Brushed Nickel **PN** Polished Nickel

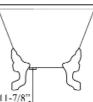


BL Black WH White **BQ** Bisque **ORB** Oil-rubbed Bronze

Custom Colors Available (inside of tub is always white enamel): Painted bathtubs are considered "special order" and are not returnable \$160 Bisque or Black \$250 Designer Color







Dimensions of fixture are nominal and may vary within the range of tolerances established by ANSI Standard A112.19.2. Dimensions and specifications subject to change without notice.