SB9120.01 SPECIFICATIONS

blu·stone[™] shower base

FEATURES:

- Streamlined, one piece modern design with sleek matching blu·stone[™] drain cover
- Ultra-low 11/2" threshold for convenient entry/exit
- Made of textured blu-stone[™], providing the look and feel of natural stone
- Stronger and more durable than acrylic
- Non-porous, stain resistant surface that does not require sealing
- Does not promote bacteria, mold or fungi
- Versatile left/right-hand drain installation
- Textured + slip resistant for added safety
- Suitable for surface-mount or recessed installation
- Easily customizable, can be cut on-site to fit

SPECIFICATIONS:

Drain opening:	Ø3½" (Ø90mm)
Dimensions:	(LWH) 47¼" × 35½" × 1½"
	(1200mm × 900mm x 40mm)
Warranty:	Five Year Warranty (Residential use)
	One Year Warranty (Commercial use)
Weight:	99lbs (45kg)
Material:	blu∙stone™
Shipping Weight:	121lbs (55kg)
Shipping Dimensions:	(LWH) 52¼" x 40" x 3"
	(1400mm x 1020mm x 80mm)*

Texture

COLOR/FINISH:



ACCESSORIES:

- blu·stone[™]drain cover included
- standard drain is required (not Included)
- TF.BTSB tile flange for alcove installation (sold separately)

INSTALLATION NOTES:

Install this product according to the installation guide. Our products must be installed by certified professionals only and according to our installation guide as well as federal, provincial / state and local building codes and regulations.

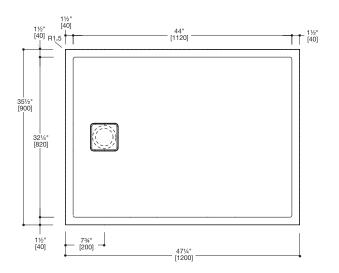
CODES / STANDARDS APPLICABLE:

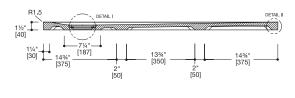
- ADA
- ANSI / ASME Z124.1.2
- CSA B 45
- IAPMO / cUPC



*Approximate measurements for comparison only. Note: These dimensions and specifications are subject to change without notice.

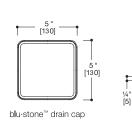


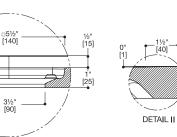






DETAIL I





2020-06