





- 3/4" Thermostatic Valve
- 8" Showerhead with 11" Wall-Mount Arm & Flange
- Swivel Body Sprays (3 pieces)
- Handshower Set w/Wall Bracket and Wall Elbow
- Stop/Volume Control Valves (3 pieces)
- Showerhead Features No-Clog, Easy-Clean Spray Nozzles
- Optional Extension Kit
- 3/4" Thermostatic Rough Valve Flow Rate ~18 gpm @60 psi
- Flow Rates: showerhead \leq 2.0 max gpm, handshower \leq 1.5 max gpm





- 18.4 gpm @ 60 psi
- 3/4" universal inlets/outlets with female threads
- Built-in service stops
- Complete serviceability from front of all units
- Supplied with protective plastic cover
- Thermostatic valve uses a paraffin wax cartridge











24K Gold Olive Bronze

Polished Chrome

Polished Nickel

Steelnox® (Satin Nickel)





- Single metal handle
- Decorative trim plate
- Use with G-8000 or G-8005 thermostatic rough valve
- To complete package, you must order rough valve
- ADA

Finishes







Chrome



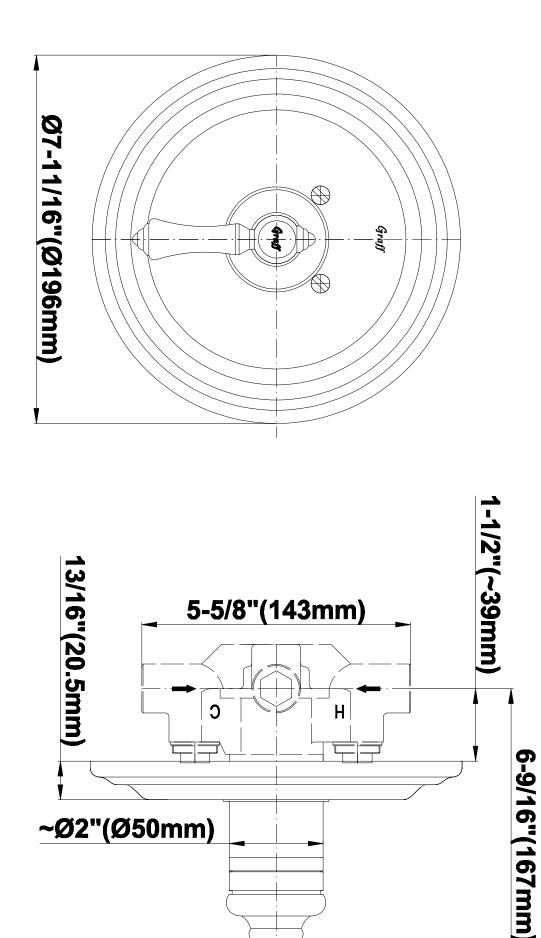
Nickel



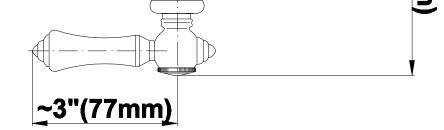


(Satin Nickel)


24K Gold











- 3/4" universal inlets/outlets with female threads
- Supplied with protective plastic cover

Finishes





Olive Bronze





d Polished Nickel



Steelnox® (Satin Nickel)





- Single metal handle
- Decorative trim plate
- Use with G-8070 or G-8075 thermostatic stop/volume control rough valve
- To complete package, you must order rough valve

Chrome

• ADA

Finishes



24K Gold



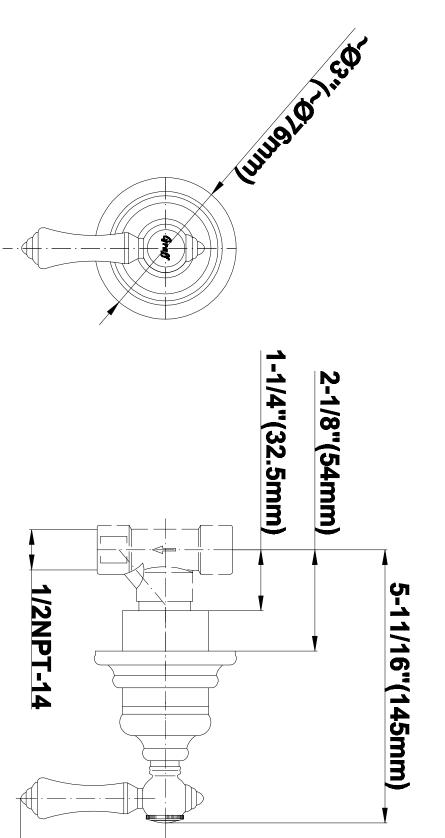






Nickel





n C





SHOWER Traditional 8" Showerhead G-8410





Information

- Sunflower shape
- 112 no-clog, easy-clean rubber spray nozzles
- Metal ball-joint allows for showerhead angle adjustment
- Showerhead flow rate $\leq 1.8 \text{ max gpm}$
- Recommend use with ceiling shower arm
- Recommended for use at no more than 10 degrees tilt
- CALGreen

Finishes







Chrome



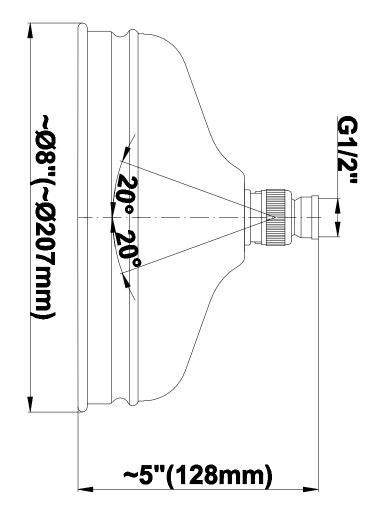


Polished Nickel

SteeInox®

(Satin Nickel)

G - 8410









- 12 no-clog, easy-clean silicon jets
- Metal ball-joint allows for angle adjustment of body spray
- Brass wall escutcheon
- Body spray flow rate $\leq 1.5 \text{ max gpm}$

Finishes



24K Gold





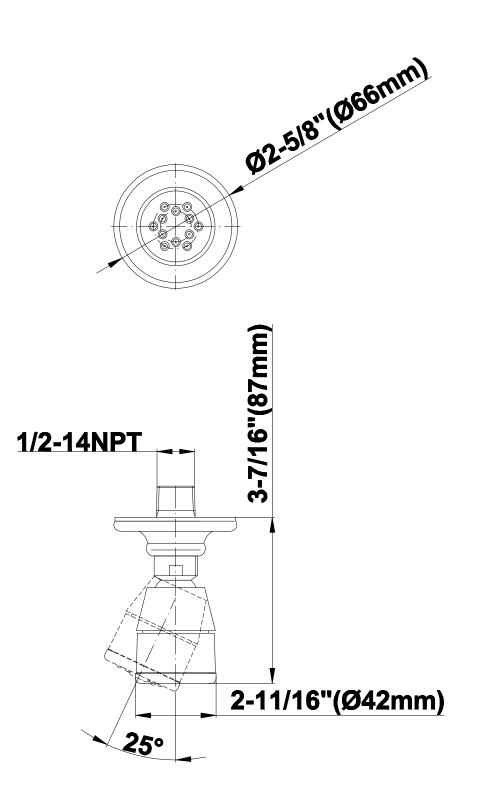
Chrome







SteeInox® (Satin Nickel)









- Includes arm and flange
- 1/2" NPT male thread inlet
- For use with all showerheads





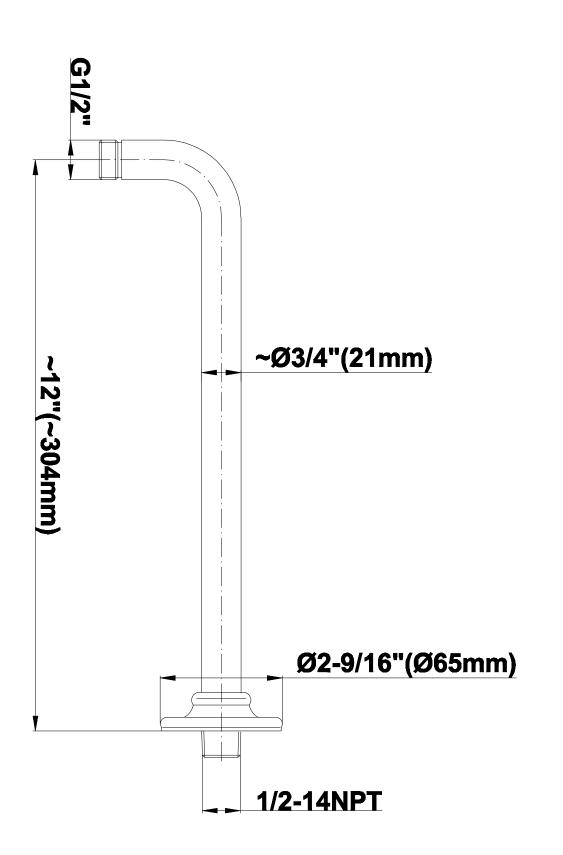


Olive Bronze

Polished Polished Chrome Nickel



Steelnox® (Satin Nickel)



n C







- Solid brass construction
- Swivel holder



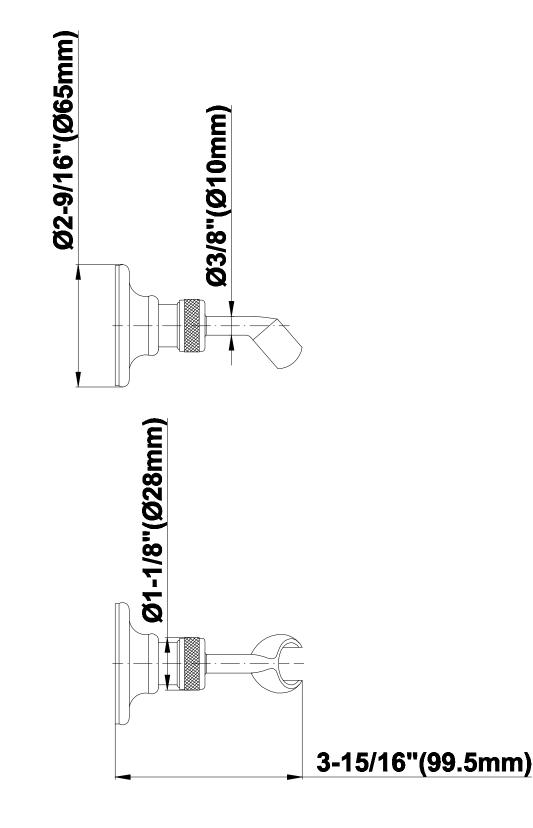




Polished Nickel



SteeInox® (Satin Nickel)









• 1/2" NPT female thread inlet





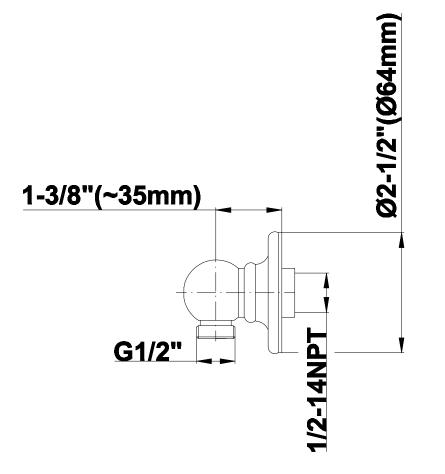
Olive Bronze



Polished Polished Chrome Nickel



Steelnox® (Satin Nickel)





SHOWER **Traditional Handshower** G-8604





Information

- Solid brass construction
- Smooth, all-metal handle
- Shower hose not included
- Handshower flow rate ≤1.5 max gpm
- CALGreen

Finishes



24K Gold





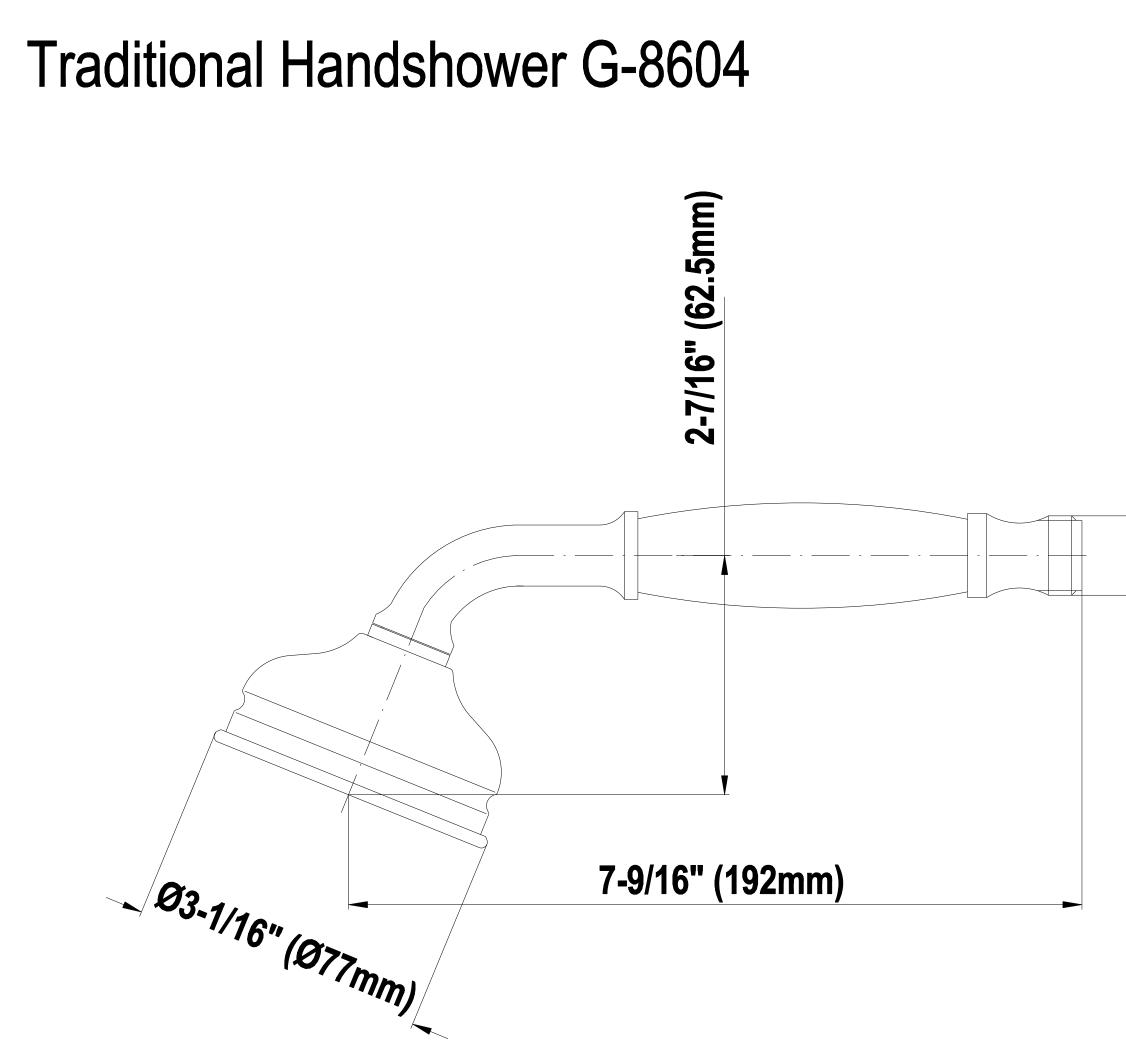
Chrome



Polished Nickel



SteeInox® (Satin Nickel)



G1/2"





• Brass spiral flexible hose with conical nut





Olive Bronze



Polished Polished Chrome Nickel



Steelnox® (Satin Nickel)





Product Features

 Brass spiral fexible hose with conical nut

Warranty

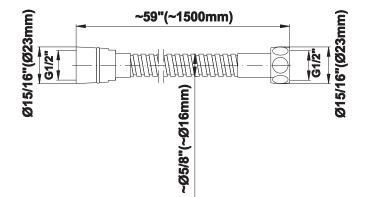
Limited lifetime warranty

For complete warranty information go to www.graff-designs.com/en-nam/warranty

Available Finishes

- Polished Chrome G-8605-PC
- Polished Nickel
 G-8605-PN
- Brushed Nickel G-8605-BNi
- Unfinished Brushed Brass* G-8605-UBB*
- Unfinished Brass*
 G-8605-UB*
- Matte Black* G-8605-MBK*
- Architectural Black* G-8605-BK*
- Architectural White* G-8605-WT*
- Olive Brass*
 G-8605-OB*
- Gunmetal* G-8605-GM*
- Vintage Brushed Brass* G-8605-VBB*
- Steelnox (Satin Nickel) G-8605-SN
- 24K Brushed Gold* G-8605-BAU*
- 24K Gold* G-8605-AU*
- Gunmetal Distressed* G-8605-GMD*

* Special order finish- call for availability



The measurements shown are for reference only. Products and specifications shown are subject to change without notice. Revised 7/2019
<u>www.graff-designs.com</u> | phone: 800-954-4723