

Danika

With it's raked deck and classic interior, the bold lines of the Danika create a modern masterpiece that is functional and comfortable.

Available Sizes:

73"L x 41"W x 21"D 95 Gallons



Acrylic Tub - construction features

Acrylic models finished in 1/8" thick layer of deep lustrous acrylic.

Extra thick reinforced fiberglass.

Pre-wired pump on pump platform (standard pump location only)

Integral E-Z Level platform facilitates installation.

Non-skid bottom.

PVC Systems – include:

8 Fully directional adjustable PVC jets **Anti-vortex** safety suction.

Color matched system trim

HydrOzone ozone sanitation system

Rigid PVC piping

Self draining pump and system

Soft Touch electronic on/off control with 30-min. integral timer

2.25 HP Single Speed Pump

Cable waste & overflow

Hydro Systems - Options:

Available as Tub only, Thermal Air, Whirlpool or Combo

Microban Antibacterial Protection

Extra High Density Fiberglass

Custom jet and pump locations

Armrests available

Waterfall Fill Spout (recirculating option available)

Plated Metallic finish

Additional directional Jets

Swirling, Rotating, or Jumbo Jets

Micro Therapy Jet

Integral Waste & Overflow

1.5 HP Variable Speed Pump (digital temperature display optional)

Electronic low water protection

In-line Heater

Chromatherapy-LED Lighting System

Chromatherapy-LED Mini Spotlights **Mood Light**

Grab Bars

Back Masseuse

Neck Masseuse Pillow

Hydro Fragrance

Hydro Fusion

Hydro Coat

Hydro Express quick ship

Approvals & Listings

Commonwealth of Massachusetts UPC & USPC - US & Canada









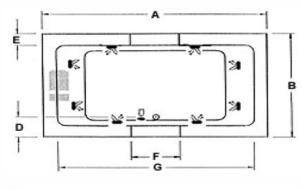


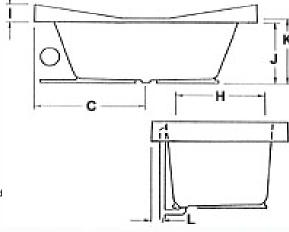


Danika



Must be set in Mortar Base







Pump motor

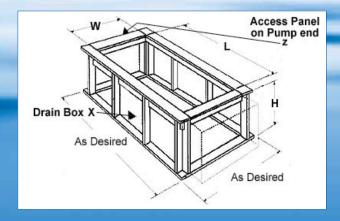
Anti-vortex suction

Overflow location

AS SHOWN: Whirlpool option w/ standard ALSO AVAILABLE:

Soaking Tub Only, Whirlpool, Thermal Air, Combo

Model	GC	AC	Α	В	С	D	Е	F	G	Н	-1	J	K	L	Jet	Pump	Wat.Cap.
7341	N/A	1	73"	41"	36½"	8"	4½"	16"	64"	28"	6"	20¾"	22"	3½"	8	2.25	95 gal.
Amp	Volt	Brea	ker	Dedicated Service													
13.5	120	20 a	mp	GFCI Protected													



Island Drop-In									
Model	(L)ength	(W)idth	(H)eigth Finish						
7341	71"	39"	21¾"						

Disclaimer: Certain options or altering the pump/blower location may cause the pump/blower to extend beyond the tub decking.

For cutout dimensions wait for unit to arrive.

All specifications subject to change without notice.