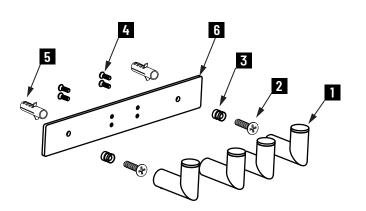


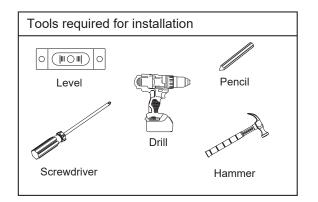
OSLO COLLECTION

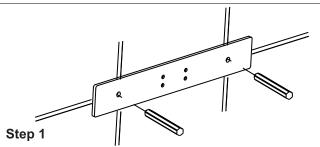
QUADRUPLE ROBE HOOK

144134-4

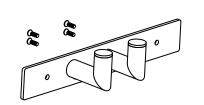


1.Robe Hook x 4 2.Wall Screw x 2 3.Bracket x 2 4.Sunk Screw x 4 5.Plug x 2 6.Backing x 1



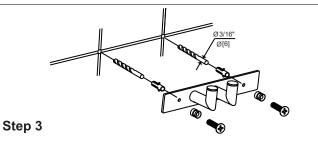


Position the backing on the wall and mark holes with pencil. NOTE: Smooth surface at the front side

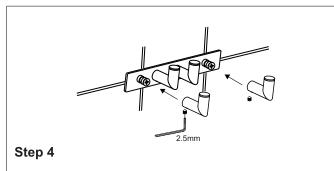


Step 2

Divide the 4 hooks by 2X side hooks and 2X middle hook, and fix the 2 middle hook by sunk screws



Using the wall screws through the brackets & side holes on the backing, tighten the screws on the wall



Fix the side hooks on the brackets, and tighten the set screws using Allen key provided