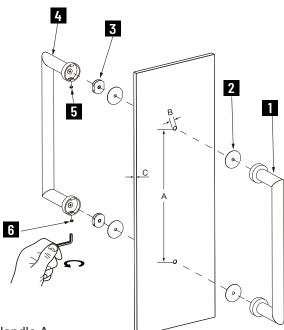
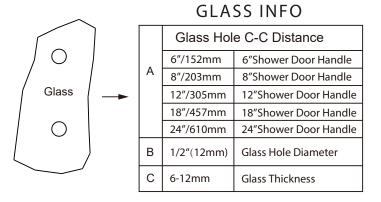


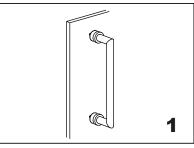
OSLO COLLECTION DOUBLE SHOWER DOOR HANDLE

1447806/7808/7812/7818/7824/7830

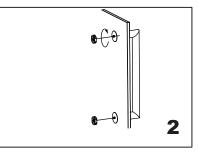


1.Handle A 2.Clear Gasket x 4 3.Fixing Bracket x 2 4.Handle B 5.Set Screw M5 x 2 6.Allen Key 2.5mm x 1

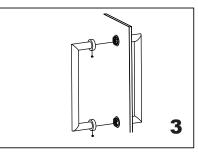




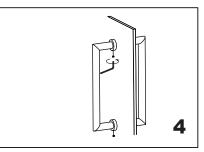
Install the handle A (bolt) through the glass holes,make sure the rubber gaskets are between handle&glass.



Screw in the fixing brackets into the handle bolts.



Add the handle B end caps on the fixing brackets, make sure the set screws holes in the bottom.



Fix the set screws on the end caps,tighten it to avoid loose from fixing brackets.