

## Graze® Beverage faucet K-24134

### Features

- Transitional styling
- Integrated air gap
- Right-side lever handle
- 9-5/8" (244 mm) spout height
- 5-9/16" (141 mm) spout reach
- Faucet spout rotates 360° and offers clearance for filling glasses and pitchers
- 1.5 gpm (5.7 lpm) maximum flow rate at 60 psi (4.14 bar)
- RO (reverse osmosis) compatible
- Works with KOHLER filtration systems or as a cold water tap
- KOHLER ceramic disc valves exceed industry longevity standards for a lifetime of durable performance

### Material

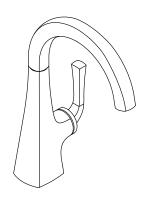
- Premium metal construction
- KOHLER® finishes resist corrosion and tarnishing

## Installation

Single hole

## **Included Components**

1329347 Air gap device





## **Codes/Standards**

ASME A112.18.1/CSA B125.1 NSF/ANSI/CAN 61 NSF/ANSI/CAN 372 All applicable US Federal and State material regulations DOE - Energy Policy Act 1992 California Energy Commission (CEC) ADA ICC/ANSI A117.1 CSA B651

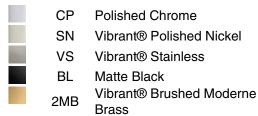
## KOHLER® Faucet Lifetime Limited Warranty

See website for detailed warranty information.

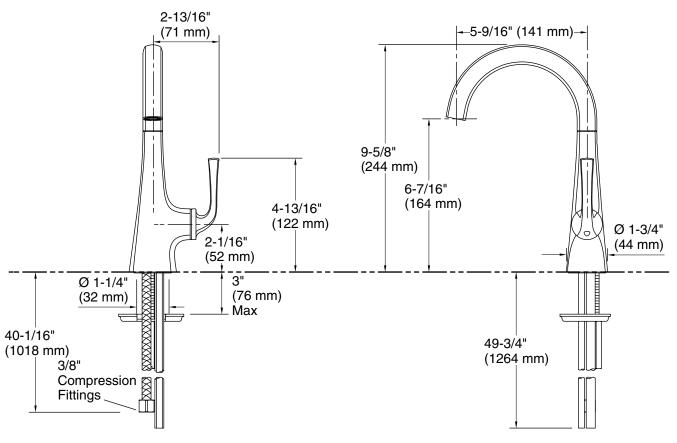
## **Available Colors/Finishes**

Color tiles intended for reference only.

### Color Code Description



# KOHLER, Faucets



### **Technical Information**

All product dimensions are nominal.

Drain included:

Spout:

Spout reach: 5-9/16" (141 mm)

No

#### Notes

Install this product according to the installation instructions.

ADA, CSA B651 compliant when installed to the specific requirements of these regulations.

