# **KOHLER**<sub>®</sub>

#### Beam™ Dual-flush touchless actuator plate K-78066-F

#### Features

- For use with the K-18829 2" x 4" in-wall tank and carrier system
- Auto-flush technology monitors a person's use time and determines if a 0.8 or 1.6 gpf (3.0 or 6.0 lpf) flush volume is needed
- Large flush actuator plate is easily removed, allowing access to inner tank and flush valve for service
- Soft light from behind perimeter of flush plate serve as a nightlight in low-light conditions
- Manual backup flush button in the event of power failure
- Fingerprint-resistant finish stays clean longer

#### Material

- Premium material construction for durability and reliability
- KOHLER finishes resist corrosion and tarnishing

#### Installation

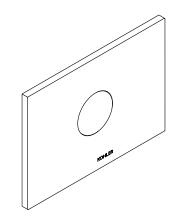
Requires K-8108 Pneumatic Conversion In-Wall Kit (sold separately)

#### **Required Products/Accessories**

For wall-mount installation

K-26572 Power accessory kit for touchless flush actuator plates

K-8108 Pneumatic conversion kit for in-wall tank





#### **Codes/Standards**

ADA ICC/ANSI A117.1 CSA B651 OBC

## KOHLER<sup>®</sup> Toilets and Seats Limited Warranty

See website for detailed warranty information.

#### **Available Colors/Finishes**

Color tiles intended for reference only.

Color Code Description

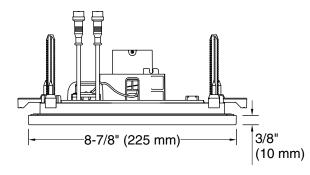


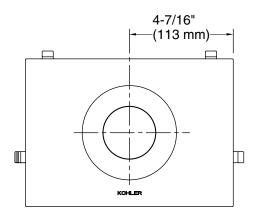
BS Brushed Stainless





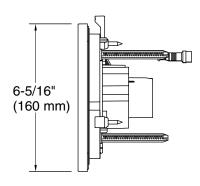
### Beam™ Dual-flush touchless actuator plate K-78066-F





#### **Technical Information**

All product dimensions are nominal. Installation Type: Wall-mount Material: Plastic





ADA, OBC, CSA B651 compliant when installed to the specific requirements of these regulations.

