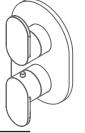
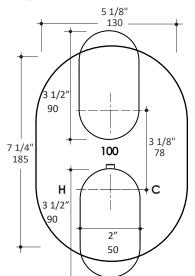
LACAVA



FLOU built-in thermostatic valve with 2-way or 3-way diverter 41TH2.L.O, 41TH3.L.O

Specifications:

| Installation: Exterior Dimensions: Material: Water use: | built-in wall mount W: 5 1/8" H: 7 1/4" solid brass construction with thermostatic cartridge - Vernet, and 90° ceramic cartridge 7 GPM (43.5 PSI) |
|--|---|
| Finishes: | CR - polished chrome NI - brushed nickel 44 - matte black |
| Fittings included: | with 2-way diverter: rough-in # VTH2 and trim # 41TH2.L.O-A |



1"

25

3 7/8"

15/16" 24

99

3 1/8"

78

tοι

Features:

thermostatic valve with 2-way diverter and OFF function (41TH2.L.O) outlet B and C

with 3-way diverter: rough-in # VTH3 and trim # 41TH3.L.O-A

- thermostatic valve with 3-way diverter and OFF function (41TH3.L.O) •
- . oblong backplate
- lever handles •
- 3/4" NPT water IN and 1/2" NPT OUT connections •
- anti-scald protection & temperature regulation •
- water temperature set to 100°F •
- screwdriver service stops
- finished wall must be flush with mudguard as marked .
- 1 1/4" extension kit available

Codes + Standards:

- Meets and exceeds applicable national codes and standards
- CAL-Green compliant

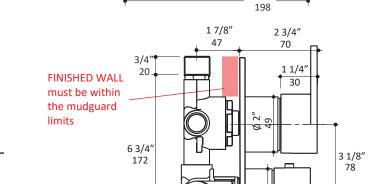


compliant when installed to specific requirements of this regulation

Recommended Items:

- **Replacement parts:**
 - VTH2 rough-in with 2-way diverter outlet B and C
 - VTH3 rough-in with 3-way diverter •
 - 41TH2_3.L.O-A trim •
 - VTH1-CT thermostatic cartridge •
 - VTH2-C diverter ceramic cartridge with 2-way out
 - VTH3-C diverter ceramic cartridge with 3-way out
 - VTH2 3-EX 1 1/4" extension kit

LACAVA reserves the right to revise any dimension or information on this sheet without notice. Dimensions are nominal and may vary within an industry accepted tolerance of 1/4". Drawings provided herein are meant to give the user an idea of the product and are not made to scale. Location of plumbing is meant for reference, your specific application may vary. Revised: 07/24/2019



1 1/4"

33 2 1/2"

63

5 1/2"

140

 \bigcirc

5 5/8

143

В

1 1/8

28

HO

3 X F 1/2 NPT

2 X F 3/4 NPT

for 1/2 copper tubing

for 3/4 copper tubing

6

 \bigcirc

С

17/8

47

 \bigcirc

110

0

1 1/8 1 7/8" 30 23

1/8"

ຊ

1/4'

7 3/4"

0 43/8