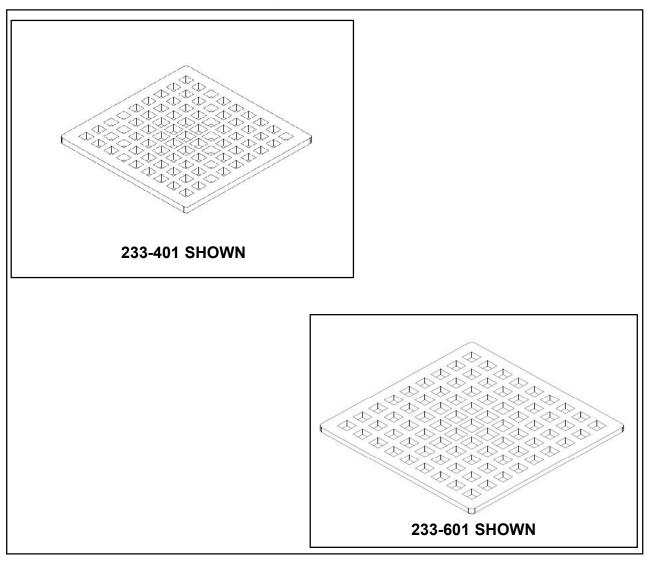


## Model No: NWP 233-401, 233-402,233-403, 233-404, 233-405 233-406, 233-407, 233-408, NWP 233-601, 233-602, 233-603, 233-604, 233-605 233-606, 233-607, 233-608



2001 CARNEGIE AVE, SANTA ANA CA 92705 (949) 417-5207 WWW.NEWPORTBRASS.COM

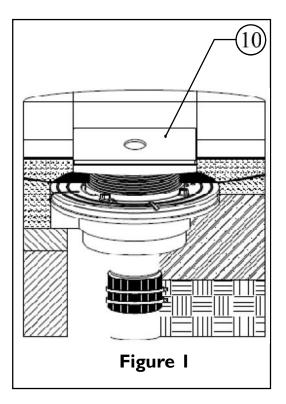
04/18/14

NWP-233-401

## INSTALLATION INSTRUCTIONS

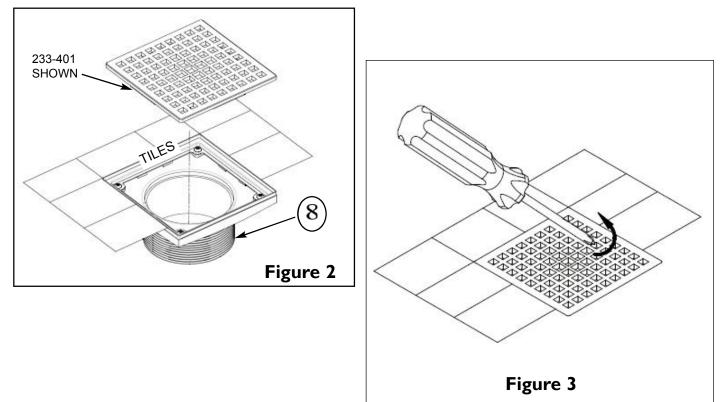
## **GRID INSTALLATION**

- 1.After completion of finished flooring, remove plastic MUDGUARD [10] by drilling a hole in the center and pull out.(see figure 1)
- 2.Place decorative DRAIN GRID onto drain THROAT ASSEMBLY [8] (see figure 2).



## **GRID REMOVAL**

1.Use flat screw driver as a lever to lift grid (see figure 3)



NWP-233-401 EN-2561 Rev A